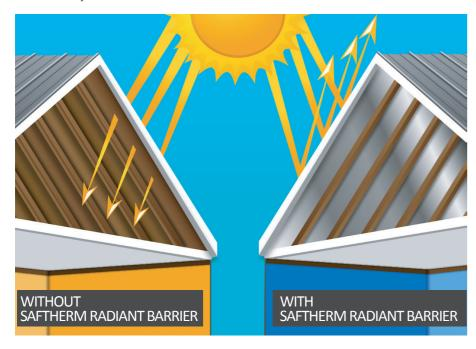


WHAT IS SAFTHERM RADIANT BARRIER?

Saftherm Radiant Barrier is your first line of defense against radiant heat and is made from high quality aluminum membranes. This reflective foil insulation material provides effective insulation properties adding indoor comfort against heat, cold, dust, moisture and reduces energy consumption.

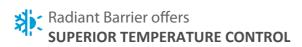
HOW DOES SAFTHERM RADIANT BARRIER WORK?

Saftherm Radiant Barrier prevents heat transfer between indoor and outdoor tempratures, keeping it cool in the summer and cosy in the winter.



WHY SHOULD I INSTALL SAFTHERM RADIANT BARRIER?





ADDED BENEFITS



Energy Efficient: Allows for reduced energy consumption.



Dustproofs:
Reduces dust entering



Vapour Barrier:

Prevents moisture from entering the building.



Economical:

Maintenance free and prolonged longevity.



Thermal Resistance:

Effectively reflects up to 97% of Radiant heat.



Environmentally-friendly:

Allows for reduced energy demand inside building.

AIROBI

Old Mombasa Road Cell: 0788 202020/ 0735511180 Email: marketing.mrmroofing@safalgroup.com

Nakuku

Nairobi-Nakuru Highway, Cell: 0738865980 Email: nakuru.mrmroofing@safalgroup.com

NYER

Nyeri-Nyahururu Road, Cell: 0733887790 Email:nyeri.mrmroofing@safalgroup.com

MOMBASA

Mombasa-Malindi Highway, In Cell: +254 (0) 733 474 766 Co Email: mombasa.mrmroofing@safalgroup.com

KISUM

Sabuni Road, Industrial Area Cell: 0733 600 150 Email: kisumu.mrmroofing@safalgroup.com

THIKA

Kiboko Road Cell: 0701 424 708 Toll Free Number: 0800722711 Email: thika.mrmroofing@safalgroup.com

KISII

Industrial Area Road, Daraja Mbili, Cell: 0718215659 Email: kisii.mrmroofing@safalgroup.com

ELDORET

Kapsoya, Uganda Road Cell: 0780909040 Email:eldoret.mrmroofing@safalgroup.com

KITENGELA

Kitengela MRM Showroom Nairobi - Namanga Road Cell: 0708593691 Email: mrmroofing.kitengela@safalgroup.com









A member of the





PRODUCT RANGE OVERVIEW

SAFTHERM RADIANT BARRIER RESIDENTIAL







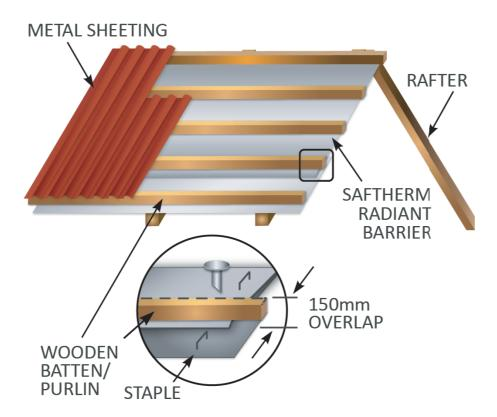
SAFTHERM RADIANT BARRIER COMMERCIAL/INDUSTRIAL



- For more information contact: marketing.mrmroofing@safalgroup.com - *please contact us should you require further information on the R Value test methods.



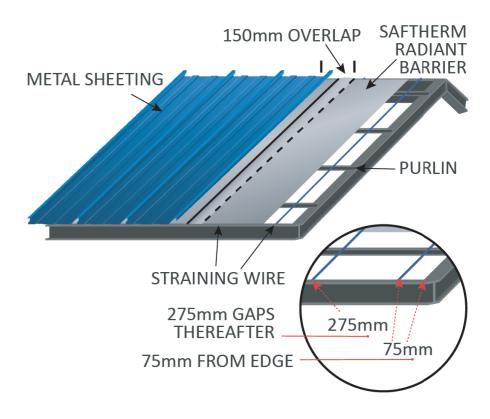
RESIDENTIAL INSTALLATION METHOD



- 1. Saftherm Radiant Barrier must be unrolled horizontally across the rafters with the printed aluminium side facing up.
- 2. Saftherm Radiant Barrier must be overlapped by 150mm at all joints. Overlap guideline markings are printed onto the rolls for ease of use.
- 3. To ensure maximum performance, an air-gap is required between the Saftherm Radiant Barrier and the roof sheeting.
- 4. Saftherm Radiant Barrier must be fixed between the rafters and the battens.
- 5. It is suggested that Saftherm Radiant Barrier be pulled hand-taut across the rafters. Do not excessively stretch the material.
- 6. Saftherm Radiant Barrier should not be left exposed to sunlight or wind for long periods of time.



INDUSTRIAL / COMMERCIAL INSTALLATION



- 1. Straining wire to be installed above the purlins and evenly tensioned. The initial straining wire is to be spaced 75mm away from the gable end, with subsequent spacing at 275mm or 367mm spacings.
- 2. Saftherm Radiant Barrier must be installed with the printed side facing up.
- 3. To ensure maximum performance, an air-gap is required between the Saftherm Radiant Barrier and the roof sheeting.
- 4. Saftherm Radiant Barrier must be overlapped by 150mm at all joints. Overlap Guideline markings are printed onto the rolls for ease of use.
- 5. It is suggested that Saftherm Radiant Barrier be pulled hand-taut across the rafters. Do not excessively stretch the material.
- 6. Saftherm Radiant Barrier should not be left exposed to sunlight or wind for long periods of time.